BUILDING TRUST EXPANDING POSSIBILITIES



Minda Industries Ltd Investor Presentation – February 2020



This presentation and the accompanying slides (the "**Presentation**"), has been prepared by Minda Industries Limited (the "Company"), solely for information purposes and do not constitute any offer, recommendation or invitation to purchase or subscribe for any securities, and shall not form the basis or be relied on in connection with any contract or binding commitment whatsoever. No offering of securities of the Company will be made except by means of a statutory offering document containing detailed information about the Company.

This Presentation has been prepared by the Company based on information and data which the Company considers reliable, but the Company makes no representation or warranty, express or implied, whatsoever, and no reliance shall be placed on, the truth, accuracy, completeness, fairness and reasonableness of the contents of this Presentation. This Presentation may not be all inclusive and may not contain all of the information that you may consider material. Any liability in respect of the contents of, or any omission from, this Presentation is expressly excluded.

Certain matters discussed in this Presentation may contain statements regarding the Company's market opportunity and business prospects that are individually and collectively forward-looking statements. Such forward-looking statements are not guarantees of future performance and are subject to known and unknown risks, uncertainties and assumptions that are difficult to predict. These risks and uncertainties include, but are not limited to, the performance of the Indian economy and of the economies of various international markets, the performance of the auto ancilliary industry in India and world-wide, competition, the company's ability to successfully implement its strategy, the Company's future levels of growth and expansion, technological implementation, changes and advancements, changes in revenue, income or cash flows, the Company's market preferences and its exposure to market risks, as well as other risks. The Company's actual results, levels of activity, performance or achievements could differ materially and adversely from results expressed in or implied by this Presentation. The Company assumes no obligation to update any forward-looking information contained in this Presentation. Any forward-looking statements and projections made by third parties included in this Presentation are not adopted by the Company and the Company is not responsible for such third party statements and projections.



Quarterly Update Presentation

UNO MINDA

Performance Highlights for the Quarter

Favourable Factors

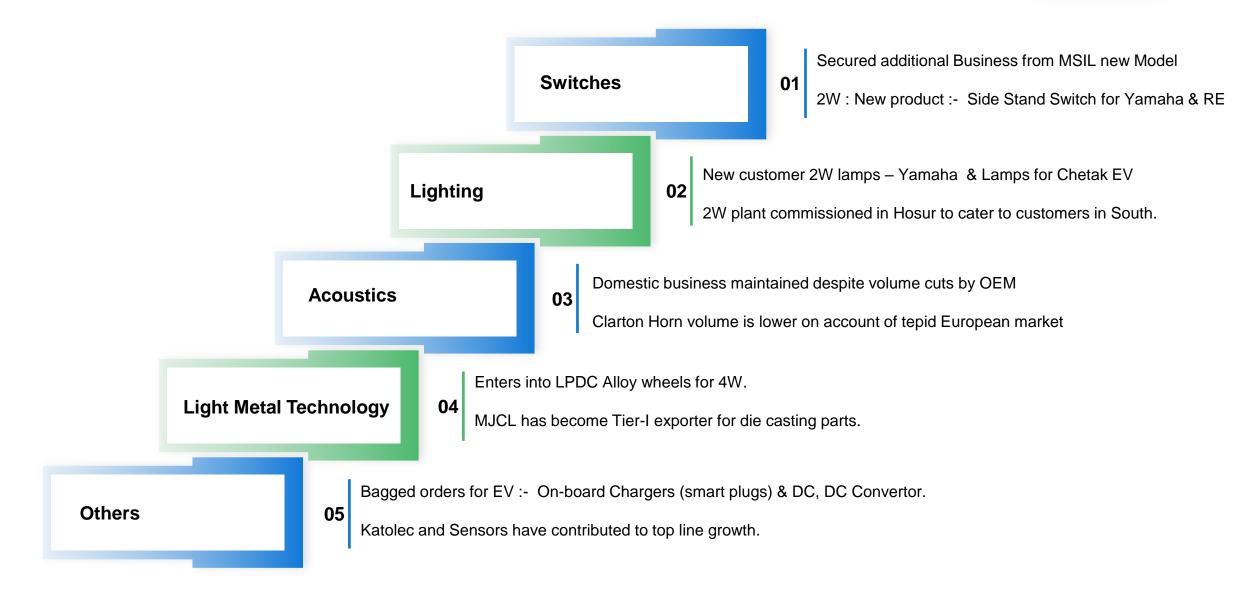
- Improved performance from leading 4W OEM's .
- Successful closure of Delvis Acquisition
- Entered into LPDC Technology for manufacturing of Alloy Wheel for PVs

Un-Favourable Factors

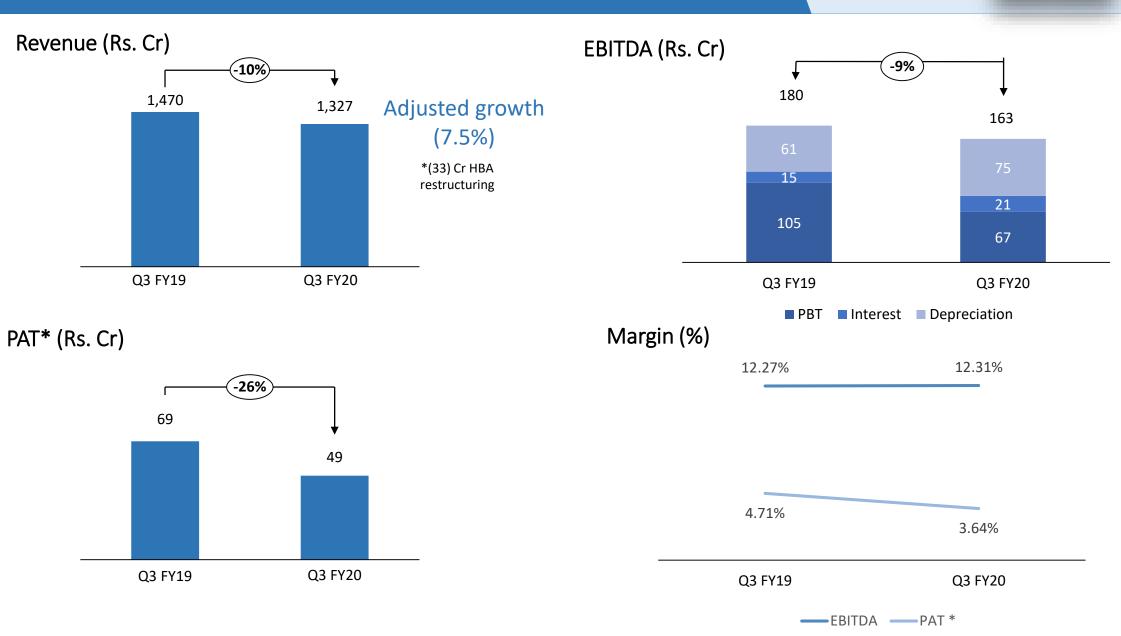
Lower capacity utilization due to lower demand from select OEMs

UNO MINDA





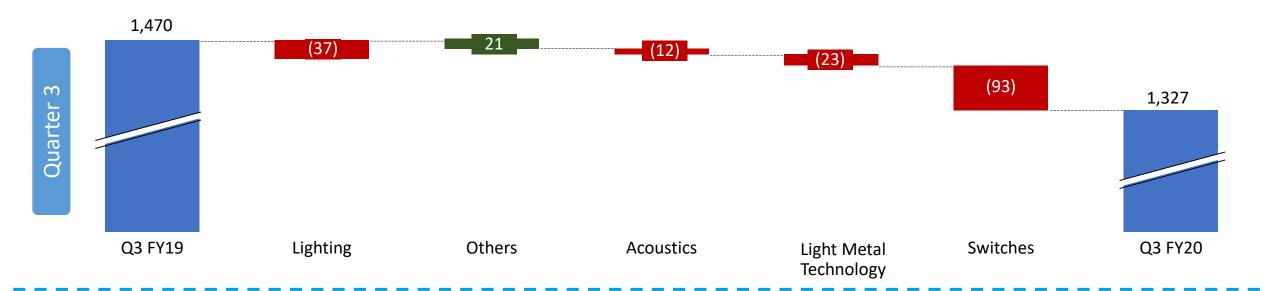
Consolidated Financial Highlights



Y

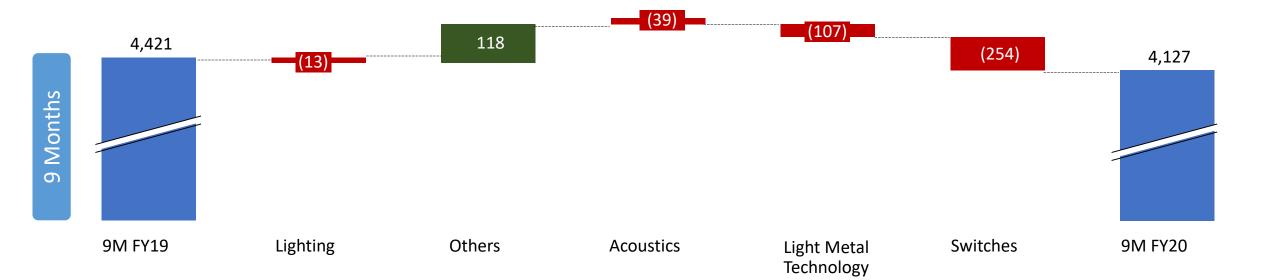
UNO MINDA

Revenue Bridge – Q3 FY & 9MFY20



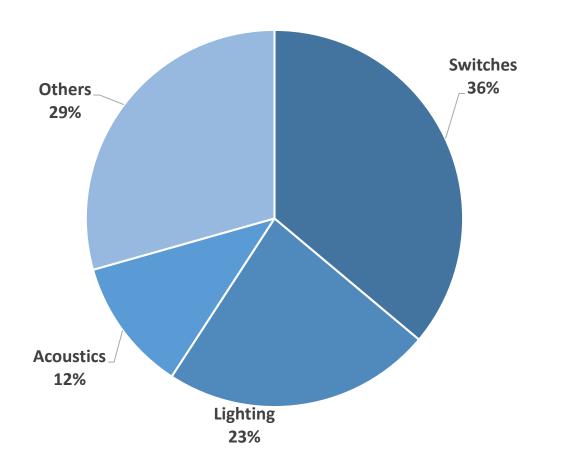
Y

UNO MINDA

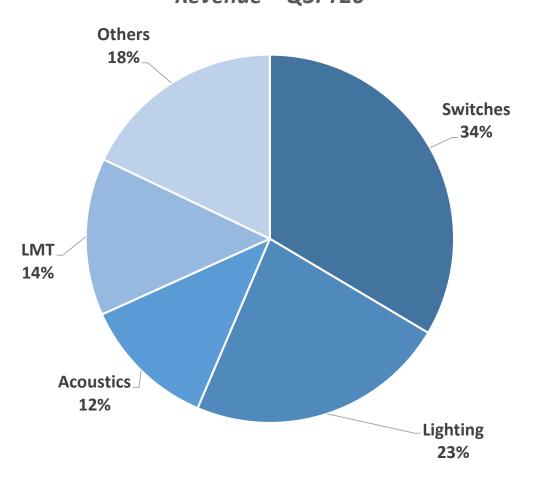


Business wise Revenue Mix

Revenue – Q3FY19



Revenue – Q3FY20

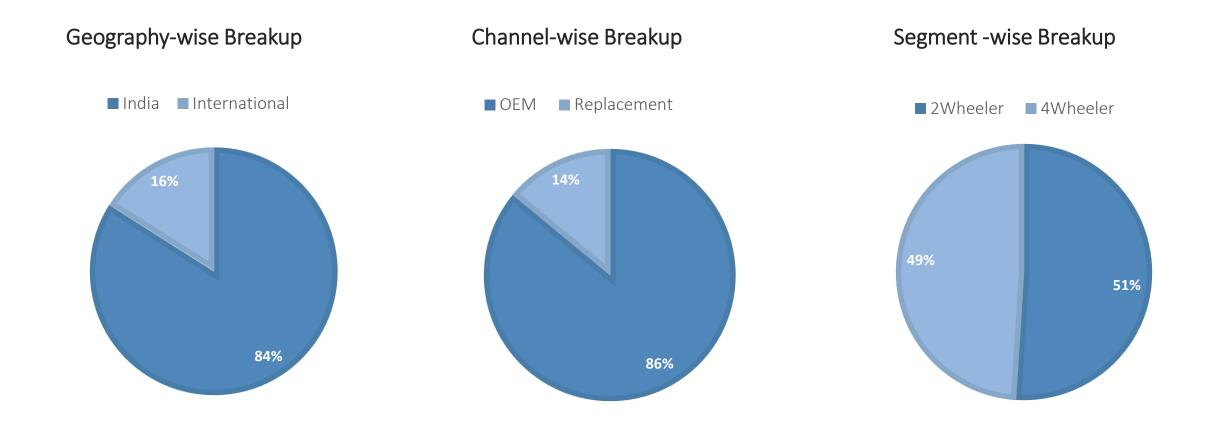


8/43

Y

UNO MINDA

UNO MINDA 9/43



Diversification across Categories and Geographies

Mergers & Acquisitions: Status Update

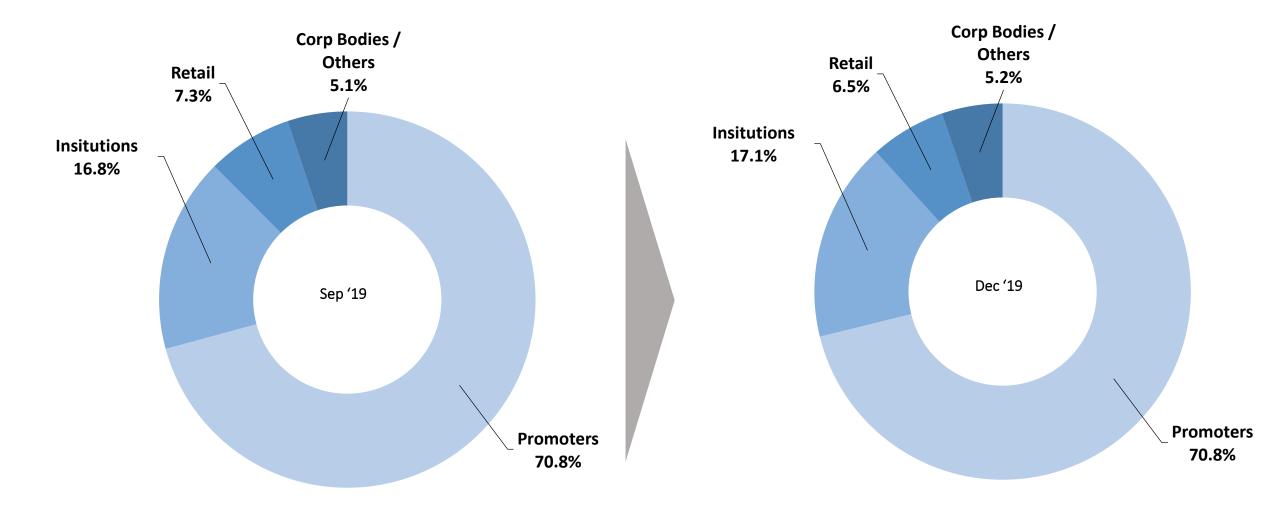
DELVIS Acquisition	Acquisition completed on December 12, 2019. It has been consolidated for 19 days in Q3 2020
Harita Seating Sytems Merger	NCLT final hearing is scheduled on February 25, 2020. Shareholder and Creditor approval has been received
Merger of 4 WOS	Shareholder and creditor approved. NCLT final hearing is proposed on March 16, 2020.
Acquisition-cum- Merger of Minda iConnect	Board has approved the Acquisition and Amalgamation scheme to Merge Minda I connect private ltd.(MIPL) into Minda Industries Ltd (MIL).

Y

UNO MINDA

Shareholding Pattern





Consolidated Profit & Loss Statement

Particulars (Rs. Cr)	Q3 FY20	Q3 FY19	YoY %	Q2 FY20	QoQ %	FY19
Revenue from Operations (Net of Excise)	1,326.85	1,470.09	-10%	1,359.58	-2%	5,908.09
Raw Material	795.36	903.37		814.71		3,622.48
Employee Cost	208.88	204.92		208.39		791.29
Other Expenses	159.24	181.38		174.86		769.14
EBITDA	163.37	180.42	-9%	161.62	1%	725.18
EBITDA Margin	12.31%	12.27%	4 bps	11.89%	42 bps	12.27%
Other Income	11.3	2.7		5.07		27.03
Depreciation	75.06	60.83		73.95		234.38
EBIT	99.61	122.29	-19%	92.74	7%	517.83
EBIT Margin	7.51%	8.32%	(81) bps	6.82%	69 bps	8.76%
Finance Cost	21.58	14.51		23.84		63.15
Profit before Share of Profit/Loss of JVs and Tax	78.03	107.78	-28%	68.90	13%	454.68
PBT Margin	5.88%	7.33%		5.07%		7.70%
Exceptional Item	-5.17	0.00		0.00		0.00
Тах	19.4	28.34		17.16		134.07
Profit before Share of Profit/Loss of JVs	53.46	79.44	-33%	51.74	3%	320.61
Share of Profit/Loss of JVs	1.00	1.88		6.35		18.87
Net profit/(loss) after share of profit/(loss) of associates / joint ventures (A)	54.46	81.32		58.09		339.48
PAT Margin %	4.10%	5.53%	(143) bps	4.27%	(17) bps	5.75%
PAT attributable to:						
- Owners of MIL	44.74	69.35	-35%	49.44	-10%	285.62
- Non Controlling Interests	9.72	11.97		8.65		53.86
Other Comprehensive Income	-0.31	-3.61		-2.66		-0.68
Total Comprehensive Income for MIL	44.4	65.83	-33%	47.07	-6%	284.91
TCI Margin %	3.35%	4.48%		3.46%		4.82%
Total Comprehensive Income for Non Controlling Interests	9.75	11.88		8.36		53.89

Y

UNO MINDA





About Us



To be a Sustainable, Global organization that enhances value for all of its Stakeholders, attains Technology Leadership, and cares for its people like a Family. ₹ 80B Group Turnover (FY19) 62 Plants Globally **15 Joint Ventures** 4 Acquisitions 8 R&D Centers 20+ Product lines 215+ Product Patents 230+ Design Registrations

Sustainable

Global

Stakeholders

Technology Leadership

Employee Care

Leadership Team



BOARD OF DIRECTORS



Mr. Nirmal K Minda Chairman & Managing Director



Mr. Anand K Minda



Mr. Sunil Bohra ED & Group CFO

TOP MANAGEMENT TEAM



Mr. Anand K Minda Director & CEO – Aftermarket Domain



ED & Group HR Head



Mr. Pradeep Tiwari ED & CEO, International Business



Mr. Satish Sekhri



Mr. K K Jalan



Mrs. Pravin Tripathi



Ms. Paridhi Minda



Dr. Chandan Chowdhary



Mr. J.K. Menon ED, Group Chief Strategy Officer



Mr. Naveesh Garg ED & Group Chief Marketing Officer





Mr. Amit Jain ED & CEO – Adv. Electronics Domain & Group Chief Technology Officer



ED & CEO, Interior, Controls & Safety Domain



Mr. Rajeev Gandotra ED & CEO – Body & Structure Domain



Mr. Kundan K Jha ED & CEO, Light Metal Technology Domain



Mr. Amit Gupta President, Group **Business Excellence**

Mr. Sudhir Kashyap

ED & CEO, Electrical

& Electronics Domain



Strategy for Growth

Reverse parking Sensors

Combi Braking Systems

3.



Regulatory Norms BS-VI expected implementation by 2020 will benefit UNO MINDA as it ready with products which are likely to see strong demand 1. Sensors (BS VI) and Engine related Sensors in association with Sensata, US Regulatory, Premiumization 2. Advance Filtration and Canisters and Kit Value **Emission Norms** 3. On Board Diagnostics (OBD) 4. Seat Belts Electronification and Electric **Enhanced Safety** Vehicles (EVs) NCAP and Crash Test Norms are ensuring a swift migration to a safe car. Air Bags & Seat belts

Premiumization

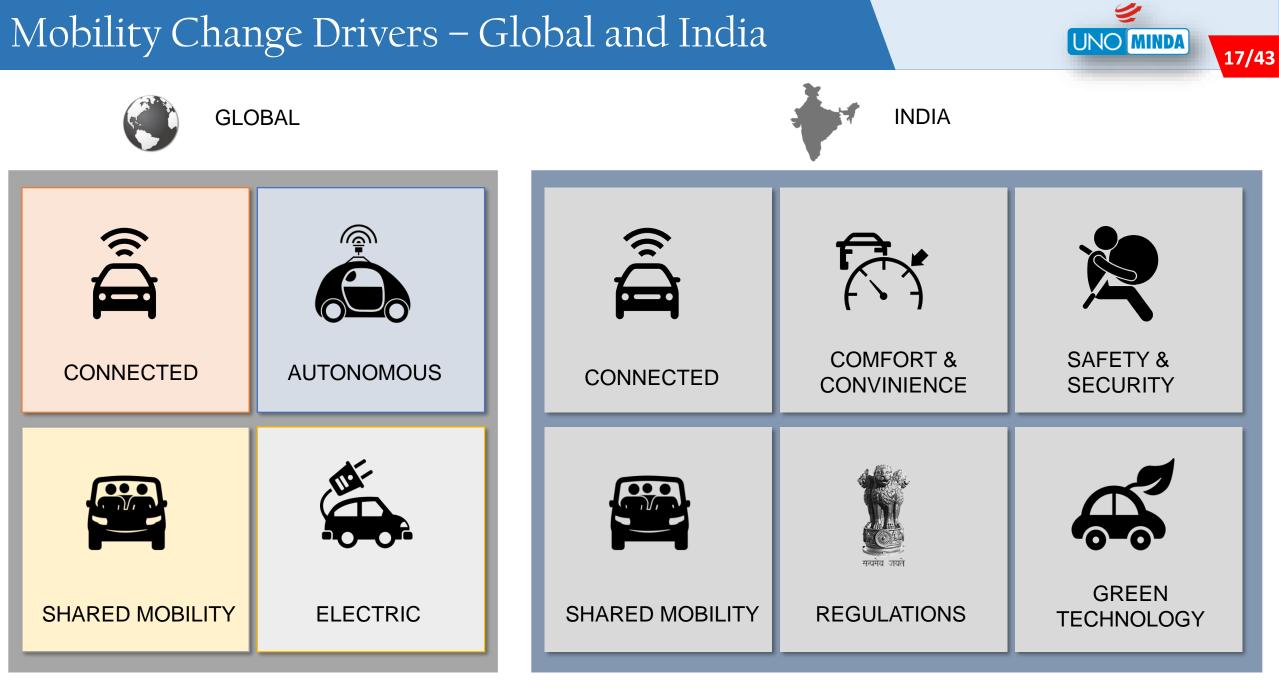
Indian Automobile market is likely to undergo premiumization of vehicles and UNO MINDA is Poised to strongly benefit.

- 1. LEDs replacing convention lamps
- 2. Advanced Driving Assistance System (ADAS)
- 3. Alloy Wheels
- 4. Infotainment System
- 5. Telematics
- 6. Wireless Chargers
- 7. AMT

Electronification & EVs

UNO MINDA has set up CREAT for Advanced research engineering and advanced technologies focused to capture

- 1. Cockpit Electronics
- 2. Body Exterior & advanced Lighting Air Bags & Seat belts
- 3. Controllers and Sensors
- 4. EV technologies





CONNECTED	COMFORT & CONVINIENCE	SAFETY & SECURITY	SHARED MOBILITY	स्विणीतमाons	GREEN TECHNOLOGY
Fleet Management, Apps, UBI	Larger Displays, Infotainment	Collision Warning & Avoidance	Car Sharing, Bike Sharing, On Demand Ride	BS-6 : Emission Standards- Bharat Stage VI (BS-6)	Hybrid Electric Vehicle
Telematics, FOTA, eCall	Fully Automatic Temprature Control, TPMS, HUD	Emergency Braking, Lane Keeping, Blindspot	Cost & ownership Model	AIS 140, ITS	Battery Electric Vehicle
V2X, V2I, Gateway, Smart Home	Around View Monitor, Ultrasonic Sensor	Airbag, ESP	Durable components & faster replacement	Pedestrian Protection, Collision Protection	Charing Infrastructure

ABS

Future Technology Areas for UNOMINDA

Body, Exterior and Safety Technologies

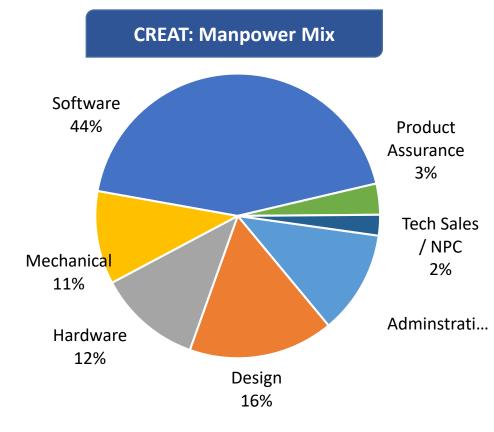
Cockpit Electronics and Advanced Technologies


UNO MINDA



CREAT Group Technical Centre Overview

- First Flagship Technical Center of UNOMINDA
 Group
- Located in Pune, Phase II in Gurgaon
- 170+ Engineers
- Center of Competency for Hardware & Software
- Electronics Lab functional since Oct 2018





Hardware, Software & Test

- Hardware & Software for existing products
- New Products end to end



UNO MINDA

20/43

Center of Excellence

Material Sciences, Optics, Surface Coating, EMI/EMC

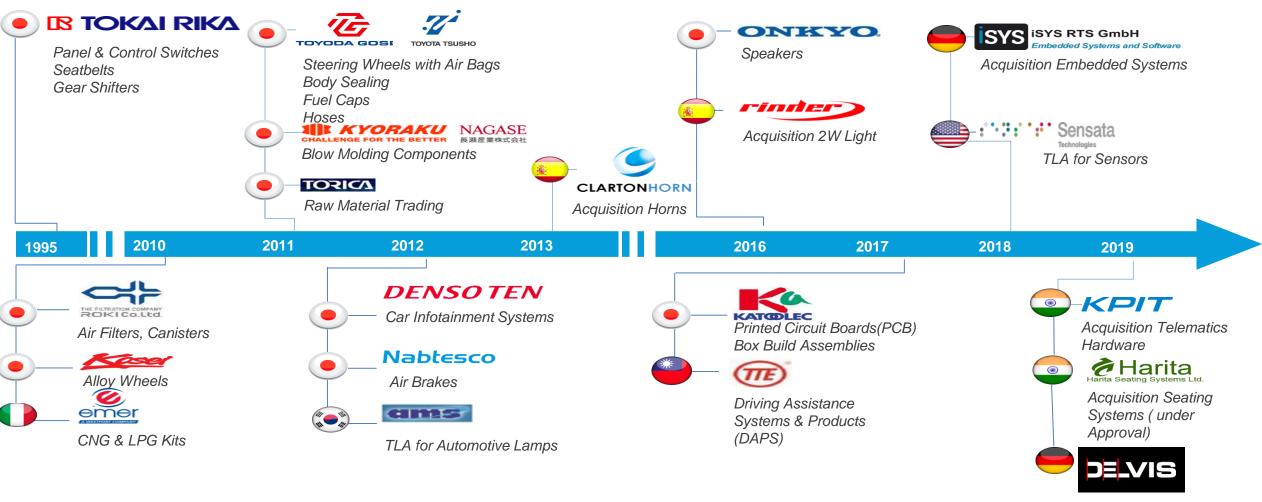
Captive & New Products

Captive

Pioneer in localization: Through JVs & Associations

UNO MINDA 21/43

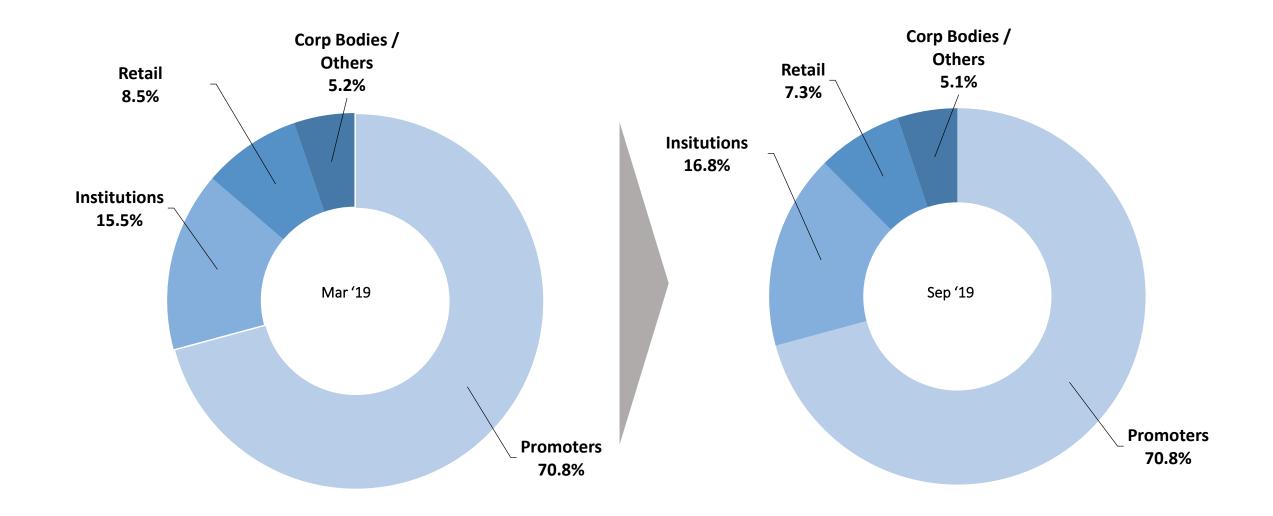
We have partnered with global technology leaders in the respective product segments



Acquisition Lighting Solutions (under Process)

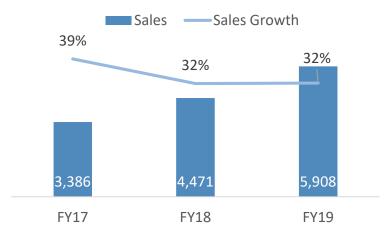
Shareholding Pattern

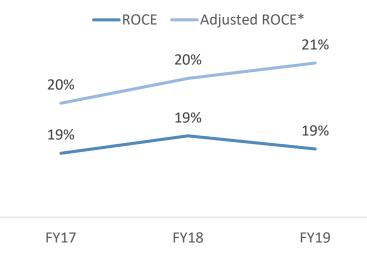


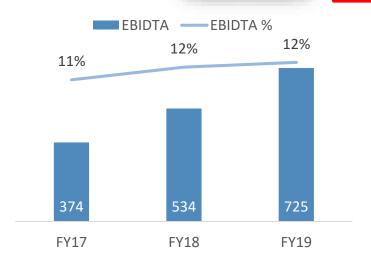


Strong Balance Sheet:

Building Shareholder Value year on year...



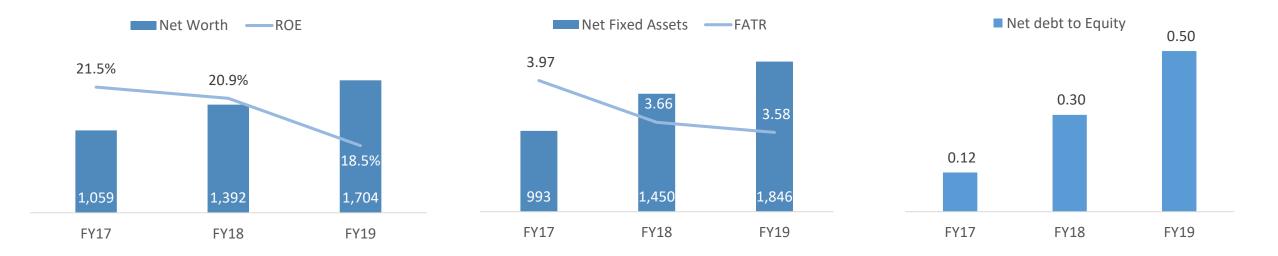




UNO MINDA

23/43

Growth without stressing the Balance Sheet...



Note: Consolidated Data, * Adjusted ROCE= capital employed less non current Investments in JV and Associates





Business Overview

Advent of EVs: Our Hedged Product Portfolio

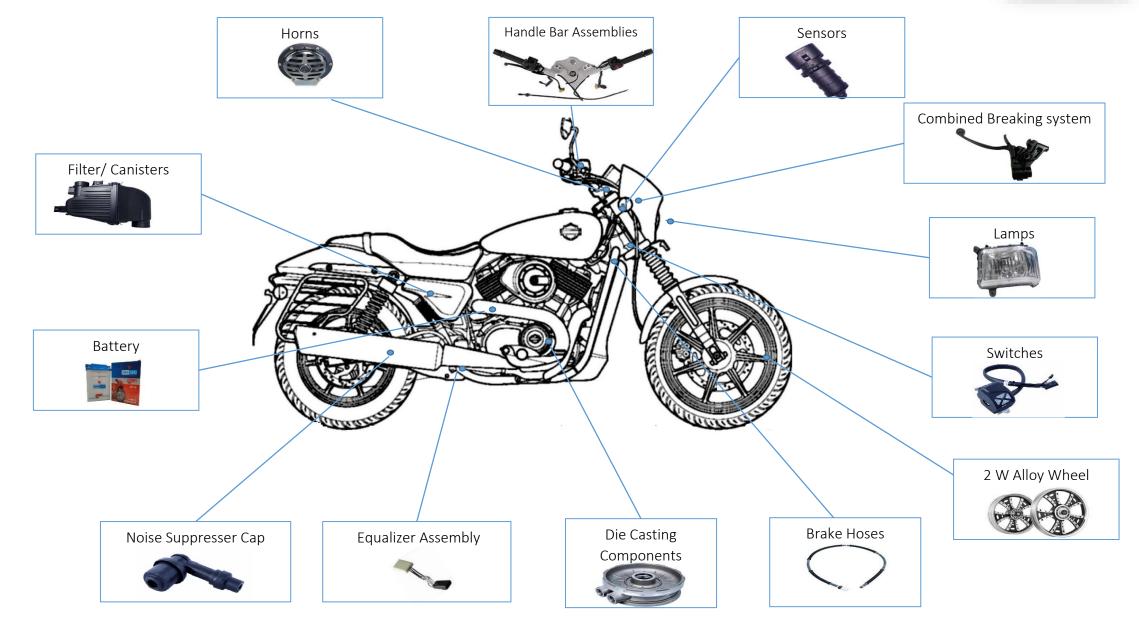
S. No		Product Lines	Company Nama			Technologies		
5. NO		Product Lines	Company Name		BS VI	PEV	BEV	
			Approximate timelines	Revenue March 19	Apr-20	2022-25	2025-2030	
1		Alternate Fuel Systems	METL	41	\checkmark	Х	Х	
2	Engine &	Air Filtration Systems	Roki Minda	. 400 .	Δ	Δ	Х	
3	Transmission	Canisters	Roki Minda	400	Δ	Δ	Х	
4	Parts	Brake Hoses	Minda TG	. 92 .	\checkmark	✓	Δ	
5		Fuel Hoses	Minda TG	92	\checkmark	✓	Х	
6		Alloy Wheels	Minda Kosei	600	\checkmark	✓	✓	
7		Cameras	MFTL, Minda TTE	16	\checkmark	✓	✓	
8	Safety Parts	EA Pad	MKL	18	\checkmark	✓	✓	
9		Steering Wheel with Airbags	TGMN	496	✓	✓	✓	
10		Fuel Caps	MIL	32	√	✓	Х	
11		Lamps	MIL-Ltg Div	465	✓	Δ	Δ	-
12	De du De ate	Air Ducts & Washer Bottle	MKL	. 158 .	\checkmark	✓	✓	Legend
13	Body Parts	Spoiler	MKL	158	\checkmark	✓	✓	\checkmark To continue as it is
14		Body Sealings	TGMN	496	\checkmark	✓	✓	
15		4W Switches & HVAC	MRPL	. 801 .	✓	Δ	Δ	
16		Cigar Lighters & Chargers	MRPL	. 801	\checkmark	✓	\checkmark	X Obsolete
17		Wheel Covers	MRPL	801	\checkmark	✓	✓	Positively Impacted
18		Infotainment Systems (CD Tuners, Display Audio & Audio Video Navigations)	Minda D Ten	98	√	~	~	
19		Speakers	Minda Onkyo	21	✓	✓	✓	
20	Comfort & Convenience Parts	Reverse Parking Aid Systems & Advanced Driver Assistance Products and Systems	Minda TTE	16	✓	✓	~	
21		Sensors	MIL-SAC Div	131	Δ	Δ	Δ	
22		Actuators	MIL-SAC Div	131	✓	✓	✓	
23		Controllers	MIL-SAC Div	131	√	Δ	Δ	
24		End to End Telematics & Connected Car Solutions	MIL Controllers	25	\checkmark	✓	✓	
25		Horns	MIL + CH	708	\checkmark	Δ	Δ	
26	Others	Batteries-Lead Acid	MIL-Battery Div	84	✓	Δ	Δ	

s it is vith changes

Y

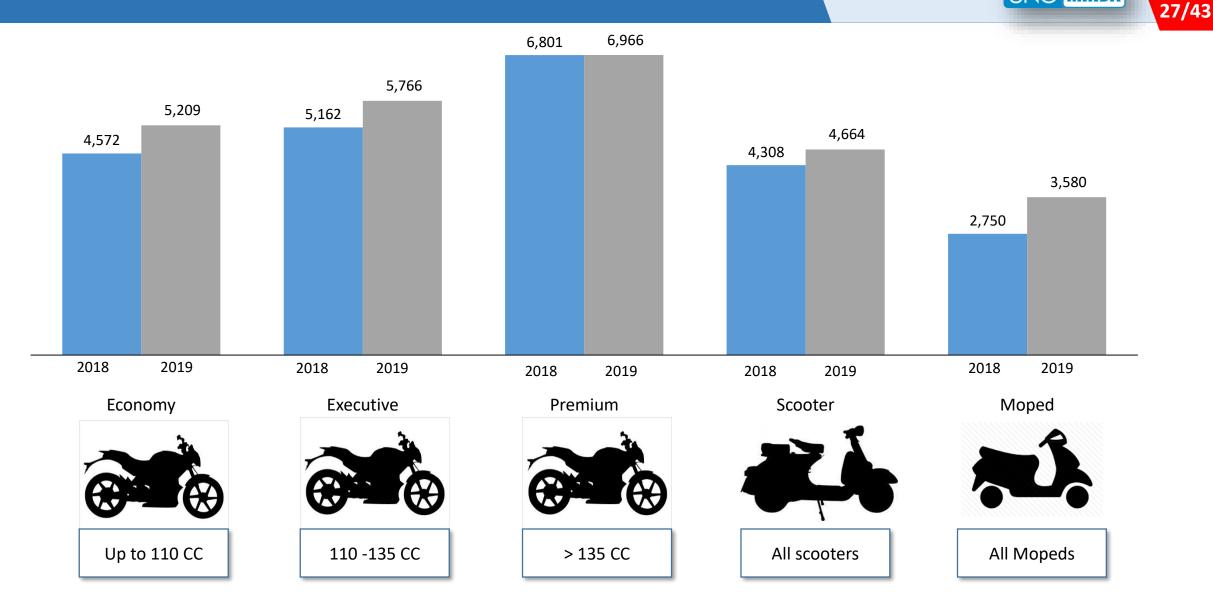
UNO MINDA

Group product portfolio – 2 Wheeler



UNO MINDA

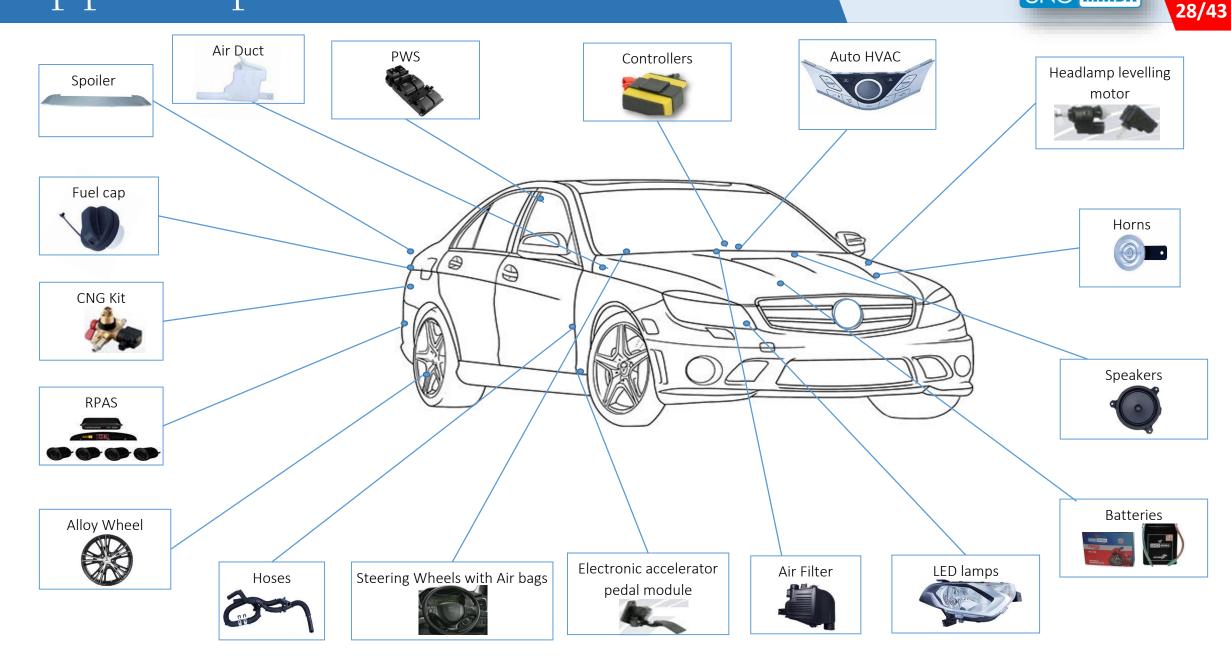
Kit Value* – 2 Wheelers



UNO MINDA

*Contribution from Group Companies which are not yet consolidated is not included in the Kit Value

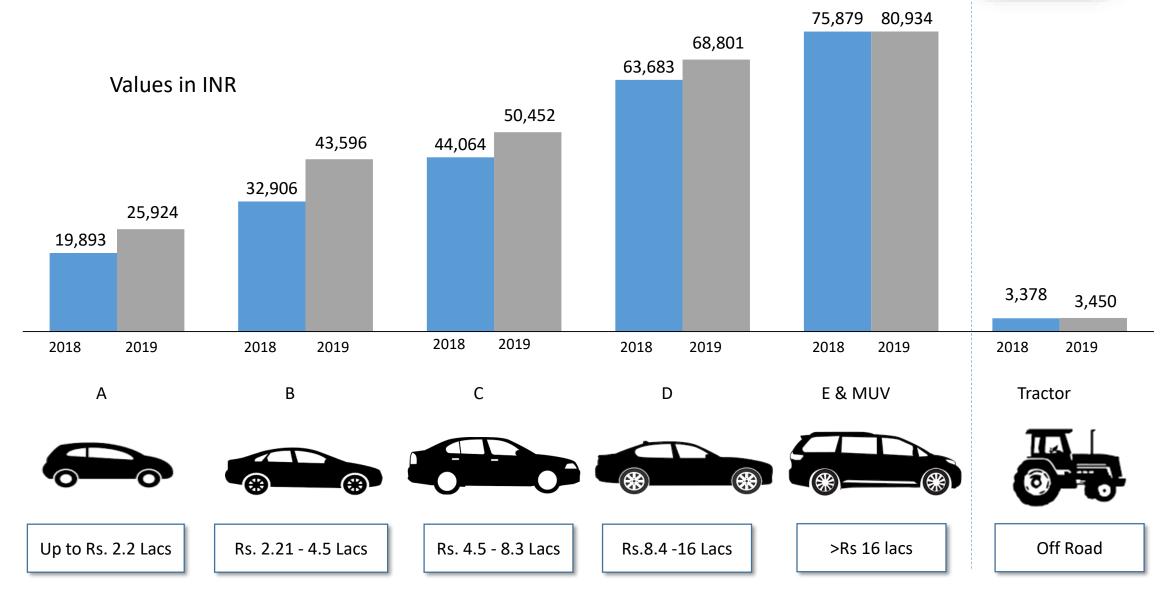
Group product portfolio – 4 Wheeler



Y

UNO MINDA

Kit Value* – 4 Wheeler PVs & Tractor



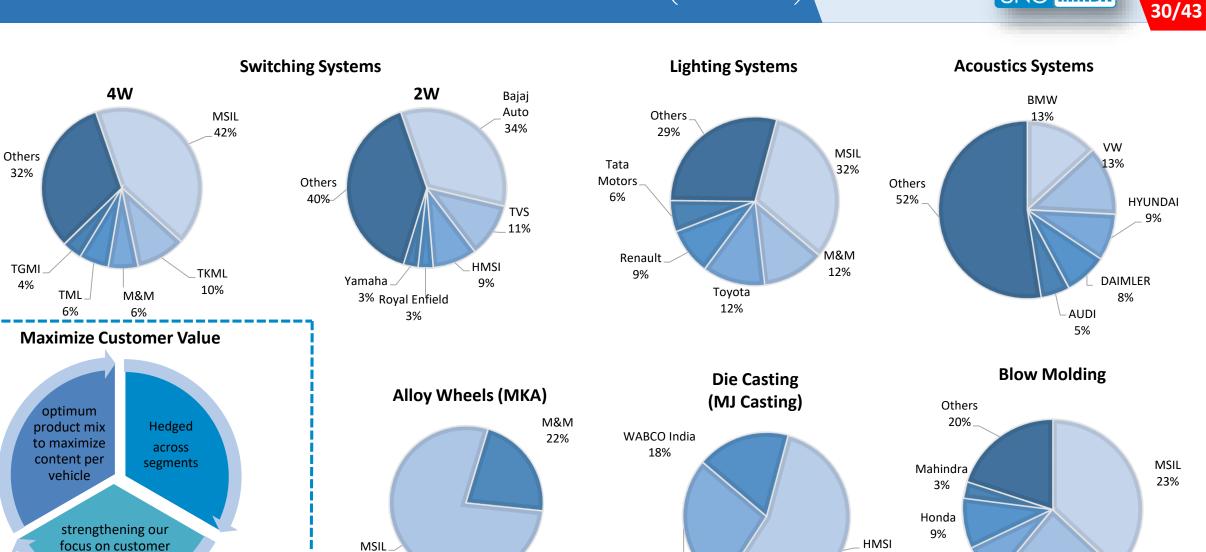
UNO MINDA

29/43

*Contribution from Group Companies which are not yet consolidated is not included in the Kit Value *Potential is calculated on basis that all products manufactured by the group is supplied in the vehicle.

Customer led and Customer Oriented: Customer Mix (FY 2019)

78%



TVS Motors

27%

UNO MINDA

TKML

24%

55%

Suzuki

Motors

7%

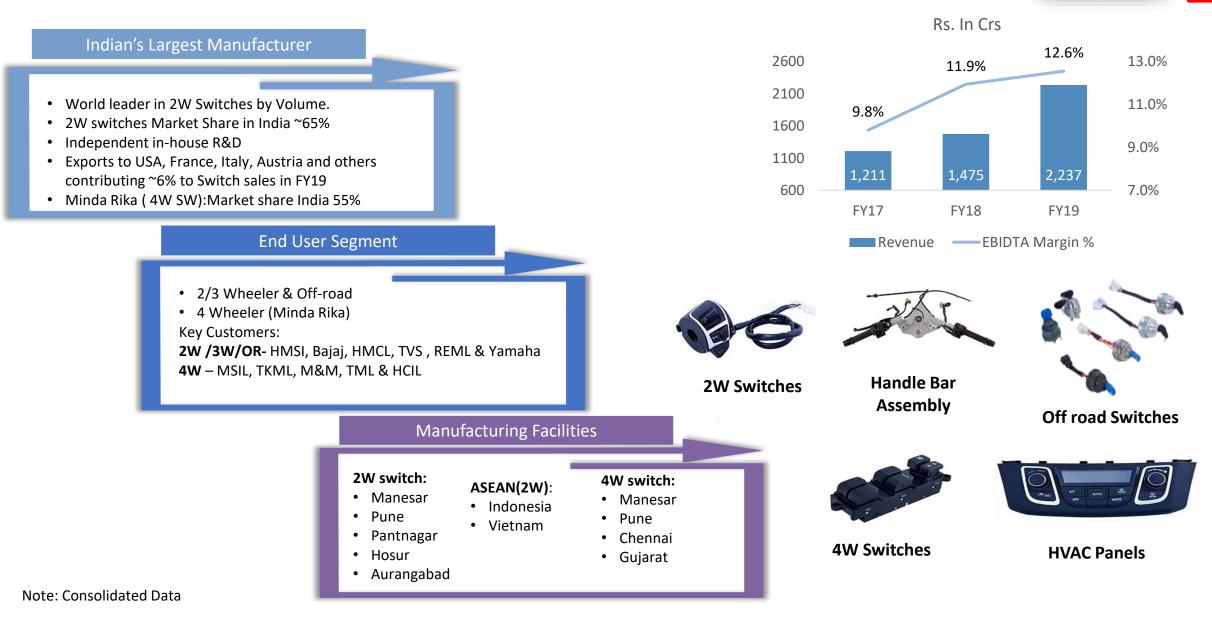
Note: Consolidated Data

relationships

Switching Systems

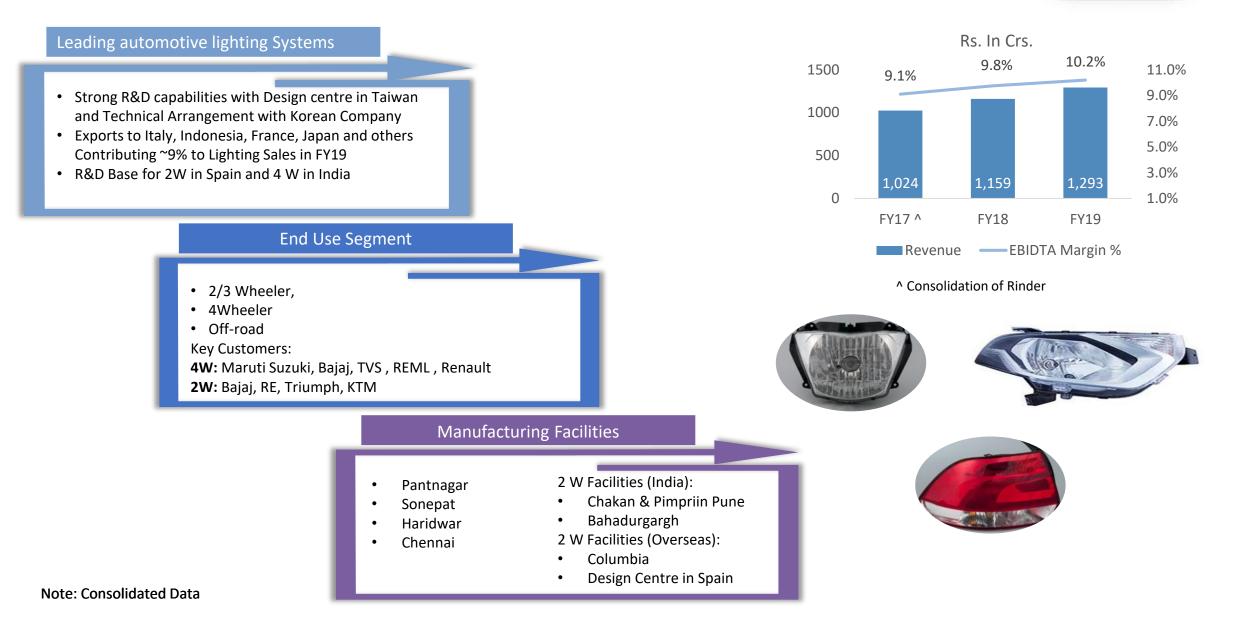
31/43

UNO MINDA



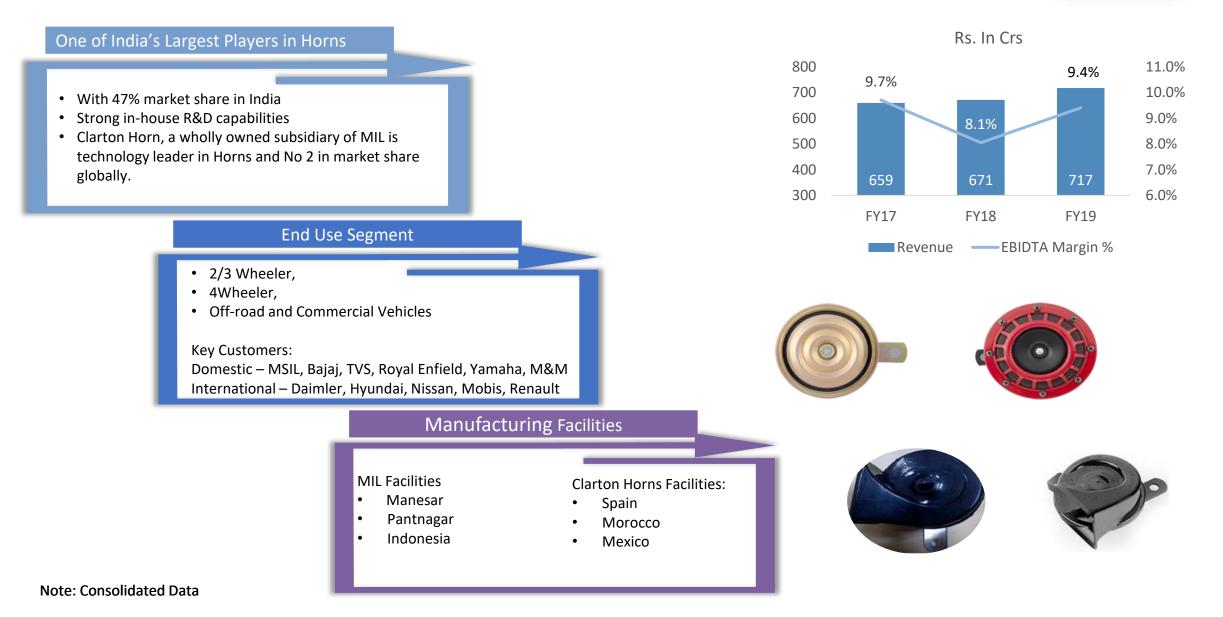
Lighting Systems



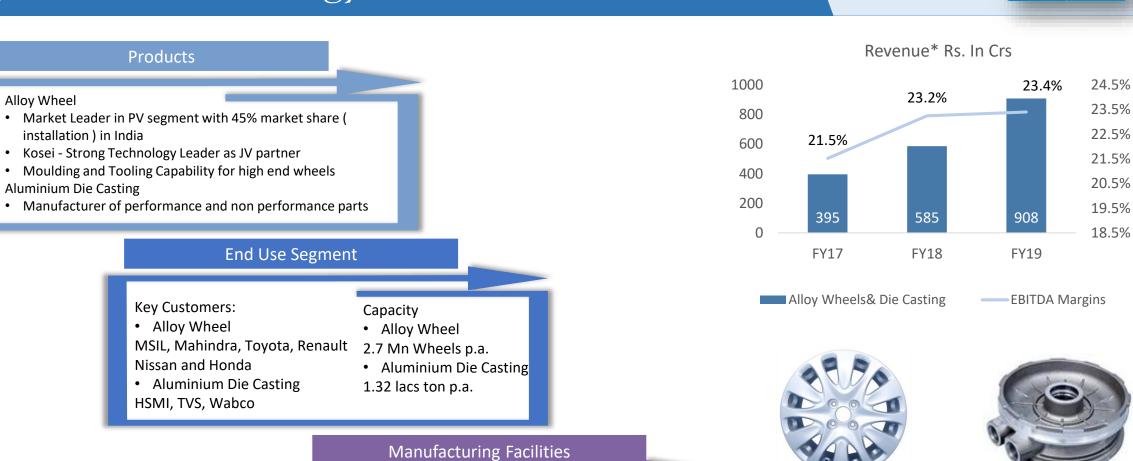


Acoustic Systems

UNO MINDA 33/43



Light Metal Technology



Aluminium Die Casting

• Hosur

•

Bawal

Alloy Wheel

Bawal

Gujarat

• Chennai (JV Plant)

•

•

Aluminium Die casting

UNO MINDA

34/43

Alloy Wheels

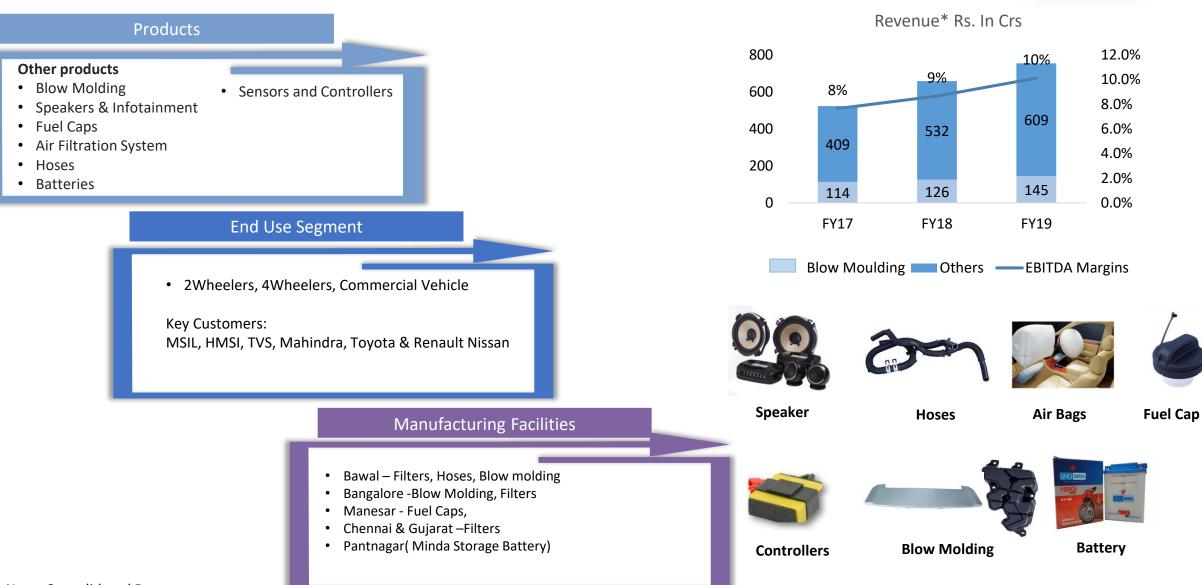
Note: Consolidated Data

Alloy Wheel

installation) in India

Aluminium Die Casting

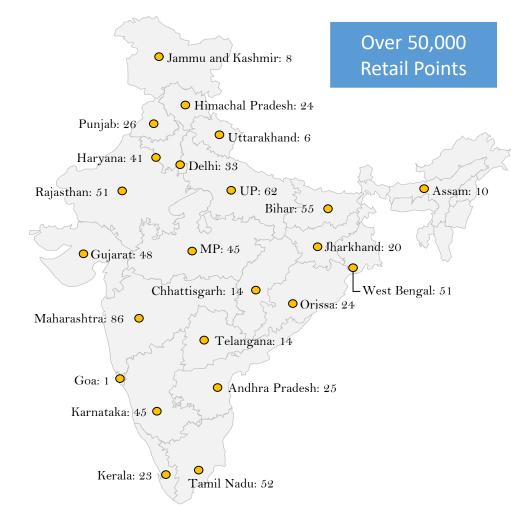
Other Products



UNO MINDA

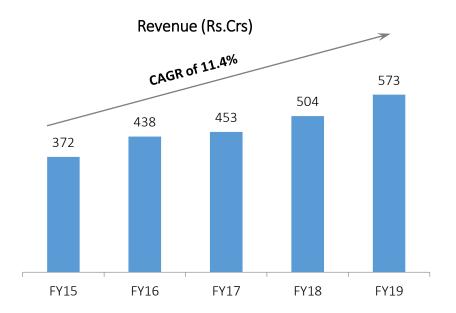
MDSL : Strong Presence in Replacement Market





Maps not to scale. All data, information, and maps are provided "as is" without warranty or any representation of accuracy, timeliness or completeness

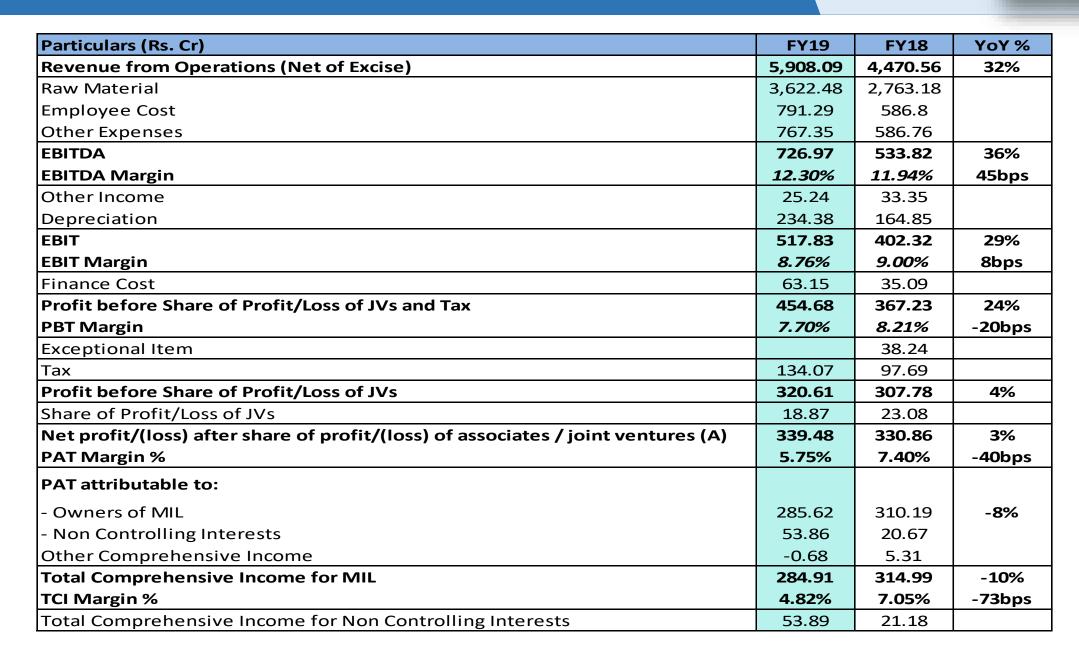
Product(Rs.Crs)	FY19 After Market Sales	% of total After Market Sales
Switches	179	31%
Lighting	181	32%
Horns	81	14%
Others	132	23%





Historical Financials

Consolidated Profit & Loss Statement



Y

UNO MINDA

Consolidated Balance Sheet

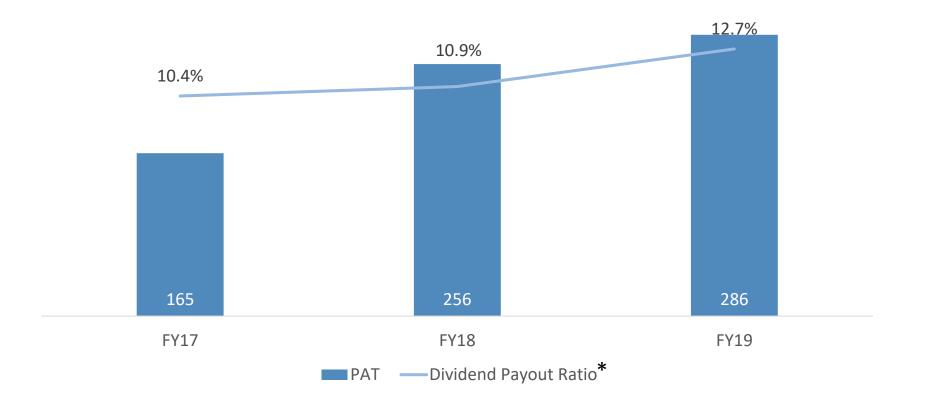
ASSETS	31st March 2019	31st March 2018
1. Non-current assets		
Property, Plant and Equipment	1,629.40	1,199.39
Capital work-in-progress	131.52	192.11
Intangible Assets	66.84	39.32
Intangible Assets Under Development	18.61	18.68
Goodwill on Consolidation	164.92	111.79
Financial Assets		
(i) Investments	355.58	155.23
(ii) Loans	21.21	14.49
(iii) Others	9.66	16.79
Deferred tax assets (net)	0	18.61
Other Tax Assets	33.05	31.18
Other Non-current Assets	67.1	40.43
Sub-total - Non-Current Assets	2,497.89	1,838.03
2. Current Assets		
Inventories	560.97	417.52
Financial Assets		
(i) Trade receivables	899.22	789.73
(ii) Cash and cash equivalents	92.77	125.56
(iii) Bank balance other than those included in cash and cash equivalents	17.29	33.91
(iv) Loans	2.01	1.59
(v) Others Current Financial Assets	22	18.04
Other current assets	138.48	140.74
Sub-total - Current Assets	1,732.74	1,527.08
TOTAL - ASSETS	4,230.63	3,365.11

Liabilities	31st March 2019	31st March 2018
EQUITY AND LIABILITIES		
Equity		
Equity share capital	52.44	17.41
Other Equity	1651.72	1,374.28
Equity attributable to owners of the Company	1704.16	1,391.69
Non-Controlling Interest	266.71	211.01
Total Equity	1970.87	1,602.70
LIABILITIES		
1. Non-current liabilities		
Financial Liabilities		
(i) Borrowings	606.34	240.04
(ii) Other financial liabilities	75.58	51.46
Provisions	99.64	103.78
Deferred tax liability	0.62	
Total- Non current liabilities	782.18	395.28
2. Current Liabilities		
Financial Liabilities		
(i) Borrowings	349.15	302.81
(ii) Trade payables		
(a) Total outstanding dues of micro & small	64.61	6.08
enterprises	04.01	0.08
(b) Total outstanding dues of crditors other than	(b) Total outstanding dues of crditors other than 733.21 792.3	
micro & small enterprises	755.21	792.33
(iii) Other financial liabilities	231.15	155.41
Other current liabilities	77.9	91.84
Provisions	21.56	14.83
Current tax liabilities (net)		3.83
Total- Current liabilities	1477.58	1,367.13
TOTAL Equity and Liabilities	4,230.63	3,365.11

Y

UNO MINDA





* Dividend payout ratio after considering dividend distribution tax

Awards & Recognitions

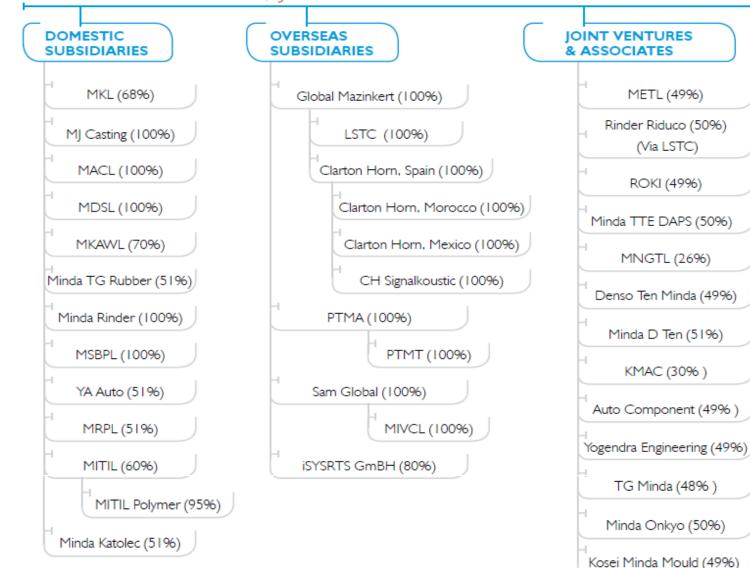
UNO MINDA 41/43

CERTIFICATIONS



MIL Holding Structure

MIL'S SUBSIDIARIES, JOINT VENTURES AND ASSOCIATES



42/43 MIL: Minda Industries Ltd. MKL: Minda Kyoraku Ltd. MACL: Minda Auto Component Ltd. MDSL: Minda Distribution and Services Ltd. MKAWL: Minda Kosei Aluminum Wheel Private Ltd. MSBPL: Minda Storage Batteries Private Ltd. PTMA: PT Minda Asean Automotive, Indonesia. MIVCL: Minda Industries Vietnam Company Ltd. LSTC: Light & Systems Technical Centre S.L. Spain. ROKI: ROKI Minda Co. Pvt. Ltd. METL: Minda Emer Technologies Ltd. Riduco: Rinder Riduco, S.A.S., Columbia. MNGTL: Minda NextGen Tech Ltd. MRPL: Mindarika Private Ltd. KMAC: Kosei Minda Aluminum Company Pvt Ltd. TG Minda: Toyoda Gosei Minda India Pvt. Ltd. PTMT: PT Minda Trading, Indonesia. MITIL: MI Torica India Pvt. Ltd.

UNO MINDA



For further information, please contact:

Company :	Investor Relations Advisors :
Minda Industries Ltd.	Strategic Growth Advisors Pvt. Ltd.
CIN : L74899DL1992PLC050333	CIN : U74140MH2010PTC204285
Mr. Tripurari Kumar	Mr. Jigar Kavaiya
GM Finance	+91 99206 02034
tripurarik@mindagroup.com	jigar.kavaiya@sgapl.net
www.unominda.com	www.sgapl.net